




NUMECA Solutions for the Marine Industry



Kevin VIDAL

Marine Products &
Applications group

NUMECA International





NUMECA PORTFOLIO AND CUSTOMERS



FINE™/Design3D Design Optimization Tool

Portfolio

Hexpress™ & Hexpress™/Hybrid Unstructured Grid Generator

Post-processing tool

Post-processing tool

Turbo Machinery

Structured Solver

NUMECA

INTERNATIONAL

FINE™/Open Multiphysics Unstructured Solver

FINE™/Marine Multi-phase Solver

FINE™/FSI-OOFELIE
Fine Element Solver

FINE™/Acoustic Aero-Vibro-Acoustic Solver

© NUMECA Int. – All rights reserved

IGG & Auogrid5™ Structured Grid Generator



Marine customers

Used by more than 200 users including biggest shipyards or best racing teams

























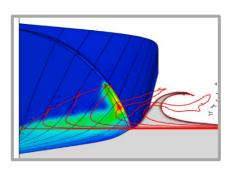












NUMECA SOLUTIONS NUMBERS AND APPLICATIONS



FINE™/Marine in numbers

2007 Start 2018 > 170 Users 10+ years of market experience

World-wide community of users

20 years of solver development



Main marine applications




Cargo vessels & cruise ships



High speed motor boats



Sailing yachts



Military vehicles



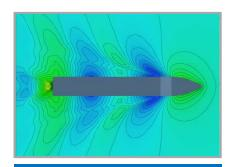
Off-shore vessels and platforms




Others



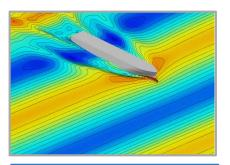
Main CFD applications



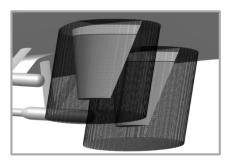
Resistance



Propulsion



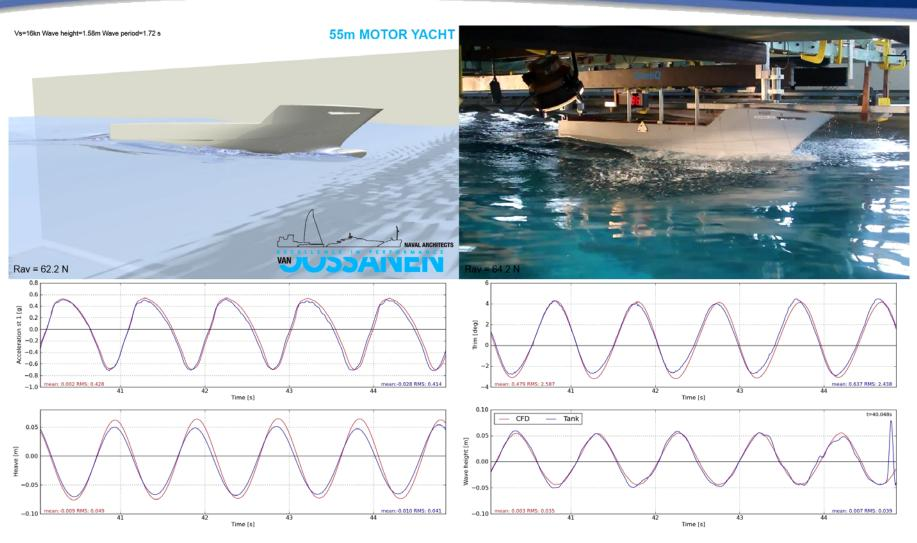
Sea Keeping



Maneuvering




Example: seakeeping in heading waves

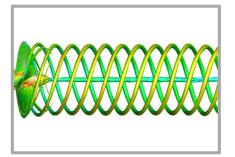




Example: Life boat drop








NUMECA SOLUTIONS MODELING THE PHYSICS



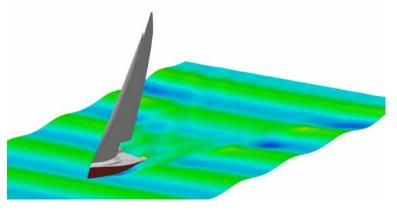
Modeling the Physics

Multi-phase Flows

Free-surface (FS), ventilation and cavitation can be captured.



Courtesy of Emirates Team New Zealand



Courtesy of Ker Yacht Design & Engineering



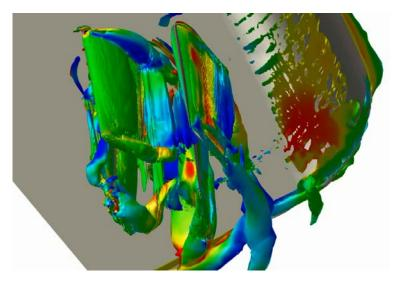
Modeling the Physics

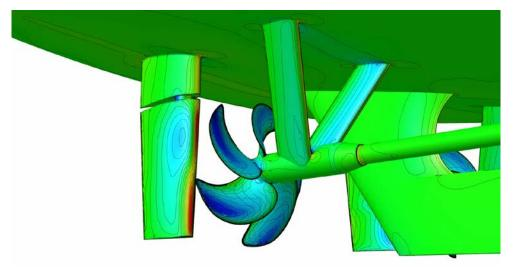
Multi-phase Flows

Body Motions

6 D.O.F. flow solver

A different motion law (fixed / imposed / solved / user defined) per D.O.F.







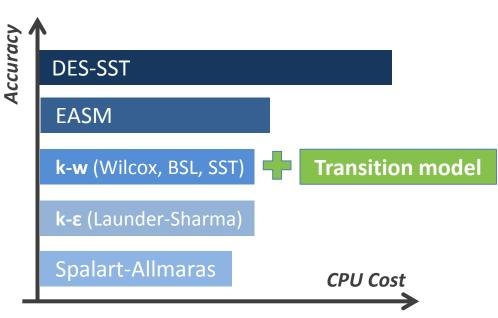
Modeling the Physics

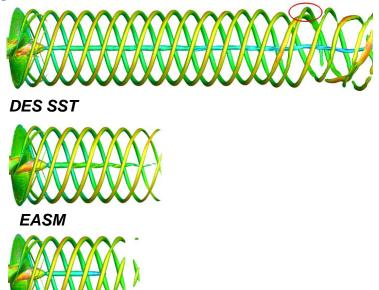
Multi-phase Flows

Body Motions

Turbulence

The solver includes state of the art turbulence model.






k-ω SST

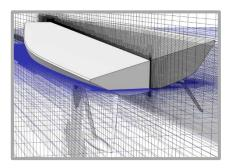


DES simulation on the JBC (transom)

Turbulence








NUMECA SOLUTIONS MESH MANAGEMENT



Grid Generation

Mesh Types and NUMECA Tools

Automatic Structured grid generator







Grid Generation

Mesh Types and NUMECA Tools

Unstructured grid generator for complex geometry







NUMECA SOLUTIONS UNIQUE FEATURES



Dynamic mesh refinement

Adaptive Grid Refinement





Workflow Automation

NUMECA Integrated Software Environment for Marine Applications

C-Wizard

HEXPRESS™ mesh generator

FINE™/Marine computation set-up

ISIS-CFD flow solver

CFView[™] post-processor





Complete CFD Tool Chain



User interaction Potential errors

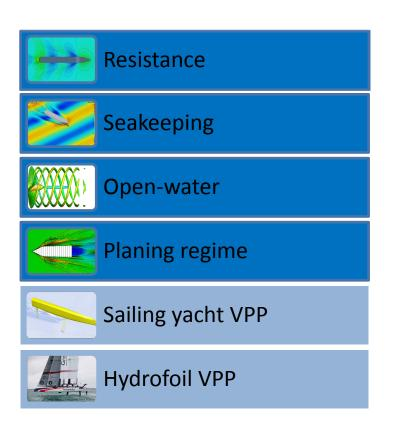


Productivity

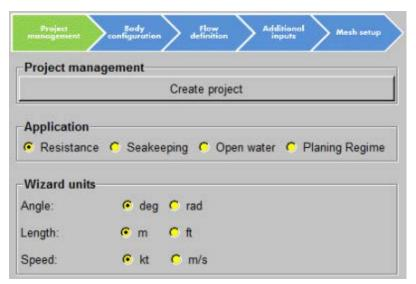


Workflow Automation

NUMECA Integrated Software Environment for Marine Applications











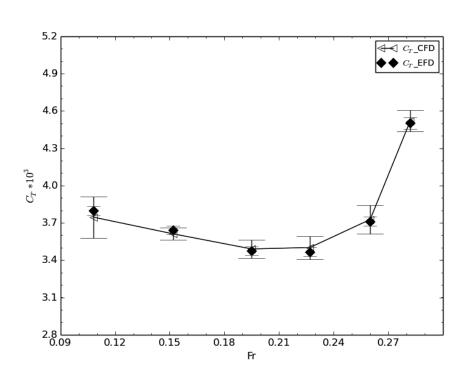
NUMECA SOLUTIONS VALIDATIONS AND EXAMPLES

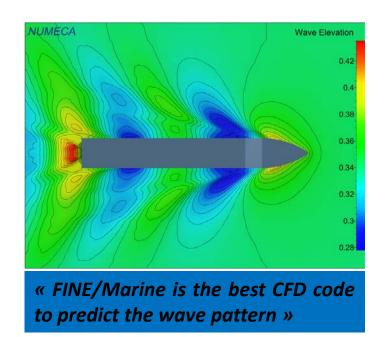


Validation and examples

Resistance: ship industry

KCS Tokyo Workshop 2015



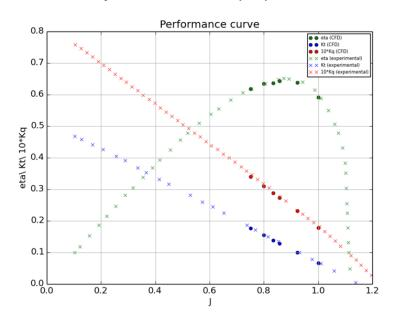





Validation and examples

Propellers

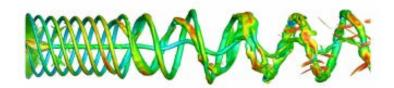
Comparison EFD Vs CFD: performance curve from DTMB 4419 propeller



Propeller simulation with DES model for wake destabilization capturing – OMAE 2015



(a) Experimental view (Fig. 8 in Felli et al. (2011))





Thank you for your attention Questions?

